



Product Brief

TLS205B0 3.3 & 5V Version

Linear Post Regulator



The TLS205B0 is a micro power, low noise, low dropout voltage regulator. The device is capable of supplying an output current of 500mA with a dropout voltage of 320mV. Designed for use in battery-powered systems, the low quiescent current of 30 μ A (I $_{\rm Q}=$ 0mA) makes it an ideal choice.

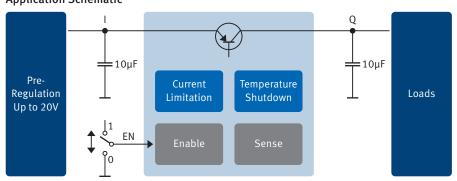
A key feature of the TLS205B0 is its low output noise. By adding an external 10nF bypass capacitor, output noise values down to $30\mu V_{RMS}$ can be reached. The TLS205B0 voltage regulator is stable with output capacitors as small as $3.3\mu F$. Small ceramic capacitors can be used without the series resistance required by many other regulators.

Internal protection circuitry includes reverse battery protection, current limiting and reverse current protection. The TLS205B0 comes as fixed output voltages 3.3V, 5.0V as well as adjustable device with a 1.22V reference voltage. It is available in a PG-DSO-8 exposed pad and as well as in a PG-TSON-10 exposed pad package.

Applications

- Infotainment, cluster & camera
- Post regulation after DC/DC converter
- Replacement of:
 - Linear Technologies LT1763

Application Schematic



www.infineon.com

Key Features

- Enable
- Output voltage: 3.3V & 5V
- Input current: 500mA
- Low current consumption: $30\mu A$ ($I_0 = 0mA$)
- Drop voltage typ.: 320mV @ 500mA

Key Benefits

- Cost optimized ceramic output capacitance → 3.3µF
- Suitable for cranking → 2.3V input
- Power saving with enable feature





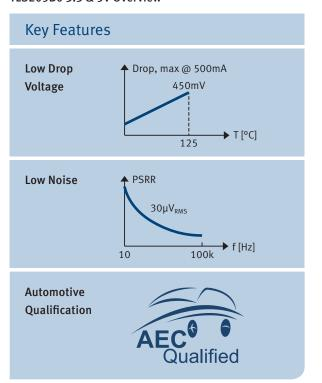


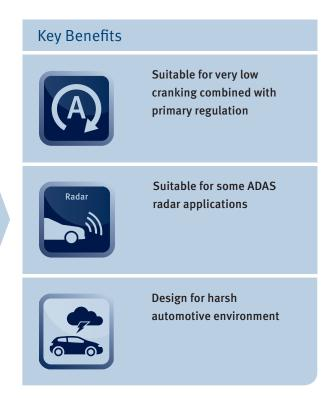
TLS205B0 3.3 & 5V Version

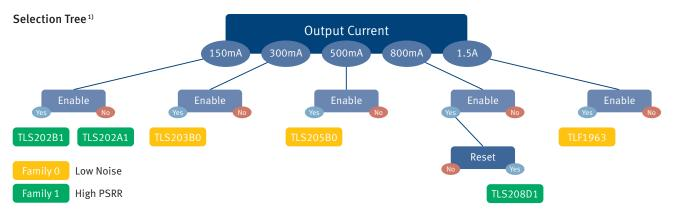
Linear Post Regulator



TLS205B0 3.3 & 5V Overview







1) None contractual product proposal: for more information on product family contact sale relations

Published by Infineon Technologies AG 85579 Neubiberg, Germany

© 2014 Infineon Technologies AG. All Rights Reserved.

Visit us: www.infineon.com

Order Number: B124-H9889-X-X-7600 Date: 02 / 2014

Attention please!

The information given in this document shall in no event be regarded as a guarantee of conditions or characteristics ("Beschaffenheitsgarantie"). With respect to any examples or hints given herein, any typical values stated herein and/ or any information regarding the application of the device, Infineon Technologies hereby disclaims any and all warranties and liabilities of any kind, including without limitation warranties of non-infringement of intellectual property rights of any third party.

Information

For further information on technology, delivery terms and conditions and prices please contact your nearest Infineon Technologies Office (www.infineon.com).

Warning

Due to technical requirements components may contain dangerous substances. For information on the types in question please contact your nearest Infineon Technologies Office. Infineon Technologies Components may only be used in life-support devices or systems with the express written approval of Infineon Technologies, if a failure of such components can reasonably be expected to cause the failure of that life-support device or system, or to affect the safety or effectiveness of that device or system. Life support devices or systems are intended to be implanted in the human body, or to support and/or maintain and sustain and/or protect human life. If they fail, it is reasonable to assume that the health of the user or other persons may be endangered.